BOSNIA AND HERZEGOVINA AGENCY FOR STATISTICS OF BOSNIA AND HERZEGOVINA



FIRST RELEASE



Users are kindly requested to mention the data source

YEAR XIV

SARAJEVO, 04.12.2020.

NUMBER 09

TOURISM STATISTICS

Cumulative data, January - October 2020

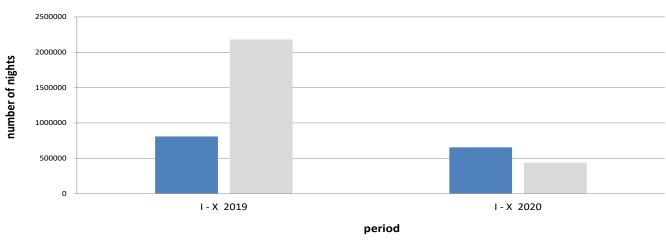
In the period from January – October 2020 tourists realised 429,329 tourists arrivals which represent the decrease by 70.4% and 1,090,982 overnight stays which is decrease by 63.5% as compared to the same period of 2019.

The number of domestic tourist nights decrease by 19.0% and number of foreign tourist nights decrease by 80.0% as compared to the same period of 2019. Domestic tourist's share of total number of overnight stays was 60.1% and foreign tourists share was 39.9%.

Concerning the structure of foreign tourist nights, most of them (72.8%) were realised by tourists from Serbia (28.9%), Croatia (25.7%), Slovenia (5.0%), United Arab Emirates (3.6%), Turkey (3.5%), Germany (3.1%), and Montenegro (3.0%). Tourists from other countries realised 25.3% of tourist nights.

Regarding the average detention of foreign tourist stays, on the first place comes Iran with average stay of 11.5 nights, South Africa with 5.4 nights and Kuweit with 4.3 nights.

According to the type of accommodation facility the highest number of nights was recorded in Hotels and similar accommodation with share of 92.3%.



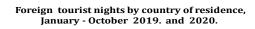
Tourists nights, January - October 2019. and 2020.

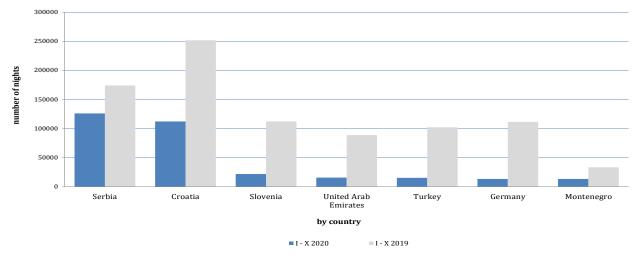
domestic tourists foreign torists

Table1 : Tourist arrivals and nights

	ARRIVALS				NIGHTS	I - X 2020		
	I - X 2019 *	I - X 2020	Indices <u>I - X 2020</u> I - X 2019	I - X 2019 *	I - X 2020	Indices <u>I - X 2020</u> I - X 2019	Structure of nights %	Average number of nights by arrivals
TOTAL	1,448,454	429,329	29,6	2,990,798	1,090,982	36.5	100.0	2,5
Domestic tourist	367,648	255,120	69.4	809,015	655,377	81.0	60.1	2,6
Foreign tourist	1,080,806	174,209	16,1	2,181,783	435,605	20.0	39.9	2,5

*) final data





		ARRIVALS			NIGHTS	I - X 2020		
	I - X 2019*	I - X 2020	Indices <u>I - X 2020</u> I - X 2019	I - X 2019*	I - X 2020	Indices <u>I - X 2020</u> I - X 2019	Structure of nights %	Average number of nights by arrivals
TOTAL	1,080,806	174,209	16,1	2,181,783	435,605	20.0	100.0	2,5
Albania	3,728	1,015	27,2	7,103	1,799	25,3	0.4	1,8
Austria	24,594	3,875	15,8	46,252	8,038	17,4	1,8	2,1
Belgium	6,994	544	7,8	16,388	1,390	8,5	0.3	2,6
Bulgaria	7,108	821	11,6	12,699	1,547	12,2	0.4	1,9
Montenegro	15,340	5,570	36.3	33,456	13,210	39,5	3.0	2,4
Czech Republic	8,520	1,009	11,8	16,017	1,656	10,3	0.4	1,6
Denmark	6,465	528	8,2	15,703	1,483	9,4	0.3	2,8
Estonia	544	33	6,1	1,268	63	5,0	0.0	1,9
Finland	3,403	155	4,6	7,714	417	5,4	0.1	2,7
France	19,515	1,418	7,3	54,035	3,220	6,0	0.7	2,3
Greece	6,006	464	7,7	11,925	1,113	9,3	0.3	2,4
Netherlands	15,888	1,883	11,9	38,971	4,302	11,0	1.0	2,3
Croatia	111,761	40,467	36.2	251,621	111,895	44.5	25,7	2,8
Ireland	4,577	366	8.0	14,814	912	6,2	0.2	2,5
Iceland	443	21	4,7	1,367	45	3,3	0.0	2,1

Table 2 : Foreign tourist arrivals and nights by country of residence

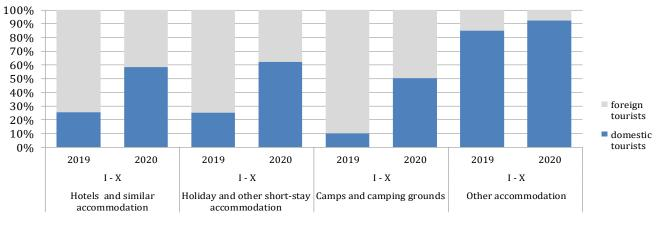
(continued on next page)

(continued)

		ARRIVALS			NIGHTS	I - X 2020		
	I - X2019*	I - X 2020	Indices <u>I - X 2020</u> I - X 2019	I - X2019*	I - X 2020	Indices <u>I - X 2020</u> I - X 2019	Structure of nights %	Average number of nights by arrivals
Italy	43,243	3,092	7,2	107,933	7,585	7.0	1,7	2,5
Cyprus	762	68	8,9	1,076	227	21,1	0.1	3,3
Latvia	777	32	4,1	1,928		4.0	0.0	2,4
Lithuania	1,356	536	39.5	2,729	758	27,8	0.2	1,4
Luxembourg	732	248	33.9	1,538	613	39.9	0.1	2,5
Hungary	16,858	1,232	7,3	2,989	4,199	14.0	1.0	3,4
Malta	463	-,	3,2	2,179	45	2,1	0.0	3.0
Norway	4,618	383	8,3	10,669	992	9,3	0.2	2,6
Germany	52,369	5,437	10,4	111,465	13,331	12.0	3,1	2,5
Poland	36,657	998	2,7	86,286	2,536	2,9	0.6	2,5
Portugal	3,687	212	5,7	5,217	468	2,9 9.0	0.0	2,5 2,2
Romania	5,845	576	9,9	11,629	1,741	15,0	0.1	3.0
Russian Federation	6,032	1,094	9,9 18,1	12,363	2,772	22,4	0.4	3.0 2,5
Southern Macedonia 1)	8,703	2,027	23,3	12,303	5,106	22,4 29,7	1,2	2,5 2,5
Slovakia	4,124	428	23,5 10,4	8,806	5,100 1,197	29,7 13,6	0.3	2,5 2,8
Slovenia	59,112	9,035	15,3	112,017	21,694	13,0	5.0	
Serbia	86,680	50,175	13,3 57.9	173,808	125,815	72.4	28,9	2,4
		50,175					28,9 0.4	2,5
Spain	16,892		4,3	29,336	1,554	5,3		2,1
Switzerland (including Liechtenstein)	11,266	1,585	14,1	24,252	4,013	16,5	0.9	2,5
Sweden	12,366	1,731	14.0	27,469	4,203	15,3	1.0	2,4
Turkey	65,846	6,659	10,1	102,074	15,129	14,8	3,5	2,3
United Kingdom	14,160	1,551	11.0	33,670	3,818	11,3	0.9	2,5
Ukraine	1,819	280	15,4	4,951	769	15,5	0.2	2,7
Other European countries	3,040	401	13,2	8,114	1,098	13,5	0.3	2,7
Egypt	1,100	190	17,3	3,043	600	19,7	0.1	3,2
South Africa	633	34	5,4	1,364	182	13,3	0.0	5,4
Other African countries	2,406	491	20,4	7,157	1,774	24,8	0.4	3,6
Canada	7,387	377	5,1	14,897	863	5,8	0.2	2,3
USA	31,170	3,913	12,6	66,583	7,937	11,9	1,8	2.0
Other Northern American countries	841	63	7,5	1,799	250	13,9	0.1	4.0
Brazil	5,602	286	5,1	10,862	766	7,1	0.2	2,7
Other Southern and Central American countries	6,998	395	5,6	14,136	1,039	7,4	0.2	2,6
Bahrain	6,956	566	8,1	20,115	1,515	7,5	0.3	2,7
India	2,194	148	6,7	4,667	383	8,2	0.1	2,6
Iran	495	80	16,2	1,239	920	74.3	0.2	11,5
Israel	6,619	243	3,7	15,588	513	3,3	0.1	2,1
Japan	10,305	426	4,1	13,571	1,093	8,1	0.3	2,6
Republic of Korea	39,882	1,535	3,8	45,463	1,654	3,6	0.4	1,1
Qatar	4,237	521	12,3	12,071	1,480	12,3	0.3	2,8
China	95,446	4,739	5.0	113,074	7,689	6,8	1,8	1,6
Kuwait	7,949	1,316	16,6	27,391	5,720	20,9	1,3	4,3
Malaysia	14,519	868	6.0	18,747	1,415	7,5	0.3	1,6
Oman	9,244	568	6,1	22,377	1,389	6,2	0.3	2,4
Saudi Arabia	64,715	1,915	3.0	155,045	5,816	3,8	1,3	3.0
United Arab Emirates	30,011	5,784	19,3	88,766	15,759	17,8	3,6	2,7
Other Asian countries	28,673	2,473	8,6	46,184	4,406	9,5	1.0	1,8
Australia	9,452	448	4,7	18,685	1,367	7,3	0.3	3,1
New Zealand	1,258	46	3,7	2,423	100	4,1	0.0	2,2
Other countries of Oceania	421	93	22,1	623	145	23,3	0.0	1,6

1) before FYR of Macedonia

*) final data



Structure of tourists nights according to the classification of activity 1), January - October 2019. and 2020.

period

Table 3 : Tourist arrivals and nights according to the classification of activities ¹⁾

		ARRIVALS			I - X 2020		
	I - X 2019*	I - X 2020	Indices <u>I - X 2020</u> I - X 2019	I - X 2019 *	I - X 2020	Indices <u>I - X 2020</u> I - X 2019	Structure of nights %
TOTAL	1,448,454	429,329	29,6	2,990,798	1,090,982	36.5	100.0
Hotels and similar accommodation	1,365,808	407,542	29,8	2,757,369	1,007,227	36,5	92.3
Holiday and other short-stay accommodation	55,507	13,469	24,3	121,305	31,385	25,9	2,9
Camps and camping grounds	16,645	4,011	24,1	27,329	7,226	26,4	0,7
Other accommodation	10,494	4,307	41,0	84,795	45,144	53,2	4,1
Domestic tourists	367,648	255,120	69.4	809,015	655,377	81.0	60.1
Hotels and similar accommodation	340,042	240,435	70.7	703,421	590,585	84.0	54.1
Holiday and other short-stay accommodation	17,062	9,308	54.6	30,769	19,507	63.4	1,8
Camps and camping grounds	1,983	1,413	71.3	2,771	3,649	131.7	0.3
Other accommodation	8,561	3,964	46.3	72,054	41,636	57.8	3,8
Foreign tourist	1,080,806	174,209	16,1	2,181,783	435,605	20.0	39.9
Hotels and similar accommodation	1,025,766	167,107	16,3	2,053,948	416,642	20,3	38.2
Holiday and other short-stay accommodation	38,445	4,161	10,8	90,536	11,878	13,1	1,1
Camps and camping grounds	14,662	2,598	17,7	24,558	3,577	14,6	0.3
Other accommodation	1,933	343	17,7	12,741	3,508	27,5	0.3

¹⁾ The Classification of Economic Activities of BiH 2010

*) final data

NOTES ON METHODOLOGY

The purpose of the statistical survey

The purpose of the statistical survey is to monitor the tourist activity realised in commercial accommodation establishments and to provide internationally comparable BiH's statistics of tourism in accordance with current EU ons for the tourism statistics.

Observation units

Observation units are all business entities /legal units which are, by the main activity, registered in accommodation activity (division 55 - KD BiH 2010), persons as well as households that rent accommodation establishments to tourists. For the purpose of the survey, Classification of Activities in Bosnia and Herzegovina - KD BiH 2010 was used, and it is fully compliant with the European Classification of Economic Activities - NACE Rev. 2.

Coverage

Reporting units are all business entities (enterprises, entrepreneurs, institutions, associations etc.) and parts thereof engaged in providing accommodation servi in tourism registered according to the CA BiH 2010 under section : 55.1 (hotels and similar accommodation), 55.2 (holiday and other short - stay accommodation), 55.3 (camps and camping grounds), 55.9 (other accommodation), health institutions for their facilities in which persons stay for medical rehabilitation (costs are on persons themselves), business entities and parts thereof engaged in tourist stay in rural households, houses, camps, apartments and rooms directly rented by private persons/households. Survey covers the entire territory of Bosnia and Herzegovina.

Source and methods of data collection

Data on turnover of tourists (number of tourist arrivals and tourist nights) are collected from regular monthly report (TU-11 form). Reports are usually made on the basis of reception records in guest books, entities and their parts engaged in organising and arranging of tourists.

Definitions

Tourism means the activity of visitors taking a trip to a main destination outside their usual environment for less than a year, for leisure, business or other personal purpose other than to be employed by a resident entity in the place visited.

Tourist is every person who, outside his place of permanent residence, spends one night in a hotel or some other accommodation facility for reasons of rest, recreation, health, study, sport, religion, family, business, public tasks or meeting.

Residence is a place where a person came with the intention of permanent stay. Tourist is registered in every place or establishment where he stays and, therefore, in case he/she changes the place or establishment, he/she must register again, which results in data ambiguity. Consequently, the statistics register the number of tourist arrivals and not the number of tourists.

Domestic tourist is a person with permanent residence in the BiH who spends at least one night in a hotel or same other accommodation establishment outside their place or residence.

Foreign tourist is every person with permanent residence outside in BiH who temporarily resides in BiH and who spends at least one night in a hotel or same other accommodation establishment.

Symbols

no occurrence0,0 value not zero but less than 0,05 unit of measure use

Published and printed by the Agency for Statistics of the Bosnia and Herzegovina, 71000 Sarajevo, Zelenih beretki 26 Phone: +387 (33) 911 911 [.] Telefax: +387 (33) 220 622 E-mail : <u>hhas@bhas.gov.</u>ba[.] Web site: http: //www.bhas.gov. ba Person responsible: Vesna Ćužić, Actg. Dir. Prepared by: Ms. Jasmina Omić First Release data are also published on the Internet